

Research Journal of Pharmaceutical, Biological and Chemical Sciences

Emotional Intelligence and Academic Performance of Graduate Engineering Students.

AFJ Anand¹*, CN Ramgopal¹, and VD Swaminathan².

ABSTRACT

This study was undertaken to explore the relationship between EI and academic performance as well as the effect of family environment and early childhood experience on EI by administering Personal Excellence Map developed by Nelson, Low & Hammet (2007) to 390 graduate engineering students identified through simple random sampling. The study found that only one-fourth of the sampled engineering students are emotional intelligent. The study also found the effect of family environment, early childhood experience on the EI of engineering students. Furthermore, EI is also found to be significantly related to academic performance of the students. The implications of the findings are discussed.

Keywords: Emotional intelligence, family, academic performance, engineering students, cluster analysis

*Corresponding author

¹DR. M.G.R. Educational And Research Institute University, Chennai – 600 095, Tamil Nadu, India.

²Professor of Psychology & HOD, Department of Social work University of Madras, Tamil Nadu, India.



INTRODUCTION

A student with a positive attitude is crucial for his persistence and continuous success in college (Tinto,1975; Tinto & Goodshell,1993). El was first introduced by Salovey and Mayer (1995) but became popular by the works of and subsequently began to emerge as an important concept through the works of Daniel Goleman (1995). Salovey and Mayer (1997) defined EI as "the ability to perceive and express emotion, assimilate emotion in thought, understand and reason with emotion, and regulate emotion in the self and others". A substantial body of literature suggests that as a measured construct, EI could predict performance in higher education as well as in industrial/organization settings (Goleman 1995). While different theories of El have been proposed, there is still debate about how EI should be conceptualized and measured (Davies, Stankov, & Roberts, 1998; Cherniss, Extein, Goleman, & Weissberg, 2006). However, as a psychological phenomenon, El continues to be an area of intense interest, in both the academic and professional world. Literature in organizational studies, business and psychological studies increasing suggest individual failure and poor performance to lower emotional intelligene. (Martinez-Pons, 1997; Brackett, Mayer, & Warner, 2004; Mayer, Salovey, & Caruso, 2004; Cote & Miners, 2006). Emotional intelligence is extremely critical for success in today's work environment, as they are employed to work in a team rather than individually (Ciarrochi, Chan, & Bajgar, 2001; Charbonneau & Nicol, 2002). Students with high EI skills are better able to cope with demanding and complex college experience, which in turn contributes to academic performance and personal health (Bastian, Burns, & Nettelbeck, 2005; Low & Nelson, 2003). While debate on whether the traits that comprise EI are personality traits or mental abilities for which adequate measures already exist, it is quite clear that students as well as working professionals need to possess EI skills to have a successful professional career. In the context of research studies, while there are numerous studies on the role of EI in a managerial, professional and work place settings, surprisingly little research has been done in higher educational environment (Brown & Schutte, 2006; Boyatzis & Saatcioglu, 2008). There is a paucity of research, however, linking EI with academic performance in engineering students (Saibani, Sabtu, Muhamad, Wahab, Sahari, & Deros, 2012; Skipper & Brandenburg, 2013; Leicht, Macht, Riley, & Messner, 2013). When students are not well equipped with personal and social competencies, the costs to both the individuals and the society is extremely very high. Given the centrality of EI in student academic and future career success, this current study examined the emotional intelligence of graduate engineering students, its relationship with academic performance and the influence of family.

Theoretical Background and Hypothesis Development

Thorndike (1920) was the first to alight on the notion of emotion intelligence when he first used the word 'social intelligence' as one of the three dimensions of individual intelligence – mechanical, abstract and social intelligence. Subsequently attempts were made by several others to define and validate the notion of social intelligence (Thorndike, 1937; Schneider, Ackerman, & Kanfer 1996). According to Mayer and Salovey (1997), EI comprise of four elements such as emotional perception, emotional facilitation, emotional understanding, and emotional management. EI is appealing, because intelligence as a predictor of individual performance and success have not explained a considerable amount of variance so far (Van Rooy & Visveswaran, 2004). Interest in EI also reflects the newer findings explaining individual differences in processing of affective information predicting individual success and growth (Brackett, Mayer, & Warner, 2004).

Emotional Intelligence and Academic Performance

Studies on the academic success of students are at the heart of educational psychologists (Petrides, Frederickson, & Furnham, 2004; Qualter, Gardner, Pope, Hutchinson, & Whiteley, 2011). Results so far reveal a variety of factors to student academic performance and career success; students' IQ, socio economic status, motivation, peer-relationship, teacher-student relationship, parental involvement and personality. Among all these factors, while IQ had been commonly used as a determinant and associated with academic success; increasingly studies suggest that IQ alone is not a reliable predictor of students' academic achievement (Extremera & Fernandez-Berrocal, 2006; Downey, Mountstephen, Lloyd, Hansen, & Stough, 2008). Some authors have claimed that emotional intelligence predicts success at work, at school, and in relationships, as well as or better than IQ (Van der Zee, Thijs, & Schakel, 2002; Rastegar & Karami, 2011). Today, more than ever, researchers, educators and parents are recognizing the importance of emotional intelligence for academic achievement and career success (Abisamra, 2000; Parker, Hogan, Eastabrook, Oke, & Wood, 2004;



Adeyemo, 2007). Students low on EI may find failure more difficult to deal with, which undermines their academic motivation (Barchard, 2003; Low & Nelson, 2003). EI is crucial for academic achievement on two aspects, because academic success involves a great deal of ambiguity and academic work is generally self-directed, which requires higher levels of self-management (Song, Huang, Peng, Law, Wong, & Chen, 2010). Therefore, individuals with high EI are likely to perform better academically (Ciarrochi, Chan & Bajgar (2001). While EI theory suggests that students with high emotional intelligence would academically perform higher, support for this assertion is rather limited. Hence, the following hypothesis;

H1: Emotional Intelligence would be significantly related to academic performance of engineering college students.

Emotional Intelligence and Role of Family

Studies have well established the linkages between the academic achievement of adolescent students and family environment and support. In a family if there is good understanding and communication with proper behavioral standards then they would raise up children who are emotionally competent, responsible, independent and also socially competent (Goleman, 1995). Children from a healthy family not only learn that they count on the family and the immediate environment for their emotional security, safety and well-being, they also develop competencies and behaviours that will allow them to manage their well-being independent of the physical presence of caregivers (Repetti, Taylor, & Seeman, 2002). Truly, family plays a critical role in the development of emotional competence and adjustment among adolescents (Steinberg, 1992; Steinberg, Lawborn, Darling, Mounts, & Dornbush, 1994; Ryan, Stiller, & Lynch, 1994; Zellman & Waterman, 1998). Having considered the findings of the above studies, this study attempted to find out whether there would be any significant difference in any component or total emotional intelligence between engineering college students who stay with their family with those who stay away from home (in the hostel). To effectively anchor this research question, the following hypothesis is examined in this study.

H2: Day Scholars and hostellers would significantly differ from each other on emotional intelligence.

METHODS AND MEASURE

This descriptive study examined the emotional intelligence of engineering students studying in private engineering institutions in the Chennai City of Tamil Nadu, India. A well structured questionnaire comprising of student related information (demographic variables) and emotional intelligence was administered to about 390 graduate engineering students identified through simple random sampling method. For the purpose of this study, 93-item short of 'Personal Excellence Map' developed by Nelson, Low and Hammett (2007) was used. PEM measure reports various dimensions of emotional intelligence, which include individual perception about; belief system, support system, guidance system, balance system and power system. Graduate engineering students were asked to respond to the emotional intelligence measures using a 5-point Likert scale.

- i. N=0 for "Never like or descriptive of me"
- ii. R=1 for "Rarely like or descriptive of me"
- iii. S=2 for "Sometimes like or descriptive of me"
- iv. U=3 for "Usually like or descriptive of me"
- v. A=4 for "Always like or descriptive of me"

Reliability Statistics

A total of 390 responses were received from graduate engineering students. These coded responses complete in all parameters are entered in SPSS for data analysis. Reliability analysis was examined using Cronbach Alpha Coefficients, which was found significantly high at .869 for the PEM used in this study.

Sample Characteristics

The mean of the respondents who took part in this study is 19.10 years, and majority of the respondents is male (53.6%), day scholar students (73.1%), pursuing their engineering graduation from self—



financed engineering colleges (57.7%), and who had their school education in cities (53.3%). With regard to their interest, greater majority of the students have joined the engineering program based on their own interest. With regard to family-related information, majority of them (72.1%) are from nuclear families where at least one parent is gainfully employed (71.8%), born as first child (46.7%) and consider that their family support is very advantageous (69.5%) for them. When asked about how they would decide on the kind of job, less than majority of them have reported that they would love to do a job that use their talent and skills well (44.6%) followed by high salary (25.9%). Majority of these respondents (60% and above) are also reported to have performed academically well (outstanding).

RESULTS – DESCRIPTIVE STATISTICS

Table 1: Emotional Intelligence Score of Graduate Engineering Students

El Dimensions	Sub-Dimensions	Items	Mean	S.D	Rank
Support System	Assertion	6	2.93	3.974	3
	Team Building	5	2.99	3.513	2
	Positive Influence	5	2.63	3.191	6
	Empathy	7	2.3	3.788	11
Guidance System	Personal Orientation	7	2.41	3.534	9
	Self-Control	6	2.79	3.780	4
	Goal Settings	6	2.54	3.932	7
Power System	Drive Strength	7	2.15	3.148	12
	Self-Management	7	2.5	3.452	8
Balance System	Decision Making	7	2.05	3.060	14
	Stress Management	7	2.41	3.617	9
Belief System	Self Esteem	5	2.74	3.460	5
	Congruence	6	1.99	2.295	15
	Self-Appreciation	6	2.13	2.630	13
	Self Confidence	6	3.31	4.101	1

Table 1 shows the mean based ranking of emotional intelligence dimensions among graduate engineering students. It is observed that the sampled respondents are reported with high emotional intelligence on dimensions such as self confidence, team building, assertion, self-control and self-esteem. Similarly, lower emotional intelligence is found on dimensions such as congruence, decision making, self-appreciation, drive strength and empathy. It is therefore concluded that the graduate engineering students are emotionally intelligent on belief system and support system dimensions; however, the level of intelligence as reported is not as high as it could be expected (see figure 1).




Figure 1: Mean Score of El Dimensions



Table 2: El Dimensions - Correlation Coefficients

	Correlations					
Dimensions	SupportSys	GuidSys	BalanSys	PowerSys	BeliefSys	
SupportSys	1	.603**	.495**	.635**	.527**	
GuidSys	.603**	1	.505**	.593**	.448**	
BalanSys	.495**	.505**	1	.661**	.427**	
PowerSys	.635**	.593**	.661**	1	.502**	
BeliefSys	.527**	.448**	.427**	.502**	1	
**. Correlation is significant at the 0.01 level (2-tailed).						

Table 2 shows the correlation coefficient matrix of the dimensions of EI. As evident, all the dimensions of the EI are highly and positively correlations to each other thereby confirming the preliminary construct validity of the EI measure and its dimensionality.

El of Graduate Engineering Students

In this study, to know the level of EI among graduate engineering students, K-means cluster analysis is used to segment students into exactly k' number of clusters of greatest possible distinction (in this case, 3 clusters – high EI, moderate EI, and low EI). Based on these clusters, several other analysis explaining the relationship between the segmented clusters with other key demographic and other variables can be ascertained to make further interpretation and inferences.

Table 3: Final Cluster Centers

	Cluster			F	Sig
	1	2	3		
Support System	51	62	75	424.042	.000
Guidance System	41	51	56	255.958	.000
Balance System	28	33	37	109.453	.000
Power System	26	32	37	202.901	.000
Belief System	53	57	68	151.389	.000
N	131.000	163.000	96.000		
Percent	33.6	41.8	24.6		

Table 3 shows the results of the cluster segmentation of graduate engineering students. As evident, cluster 1 contains about one-third (33.6%) of the sampled respondents who reported lower level emotional intelligence compared to cluster 2 and cluster 3. Cluster 3, which contains about less than one-fourth of the respondents (24.6%) are reportedly having higher level of emotional intelligence. Based on the cluster distinction, cluster 1 is named as *High El students*, cluster 2 as *Moderate El students* and Cluster 1 as *Low El students*. Examination of F value reveals that among the five dimensions of El, graduate engineering students are highly intelligent (El) in support system and guidance system dimensions. Moreover, all the five dimensions are found to be statistically significant as well. It is therefore concluded that the emotional intelligence levels of sampled graduate engineering students varies with regard to the dimensions and all the five dimensions are a significant determinant of their El.

Table 4: Eigenvalues

Function	Eigenvalue	% of Variance	Cumulative %	Canonical	Wilks' Lambda	Chi-square	Sig.
				Correlation			
1	4.741 ^a	97.4	97.4	.909	.155	718.883	.000
2	.127 ^a	2.6	100.0	.336	.887	46.047	.000
a. First 2 canonical discriminant functions were used in the analysis.							

Reliability of cluster groups can be tested using discriminant function analysis.



Table 4 shows the Eigenvalues and the canonical correlation for the discriminant function. As observed, function 1 has the larger Eigenvalue, percentage of variance and canonical correlation coefficient, which means that the first function explains the majority of the variance in the relationship. The closer Wilks' lambda is to 0, the more the variable contributes to the discriminant function. Finally, as the p-value is less than 0.05, it is concluded that the corresponding function explains the group membership well.

Table 5: Standardized Canonical Discriminant Function Coefficients

	Fun	ction
	1	2
Support System	.665	.232
Guide System	.475	620
Balance System	.178	.087
Power System	.214	312
Belief System	.361	.716

Table 5 shows the standardized canonical discriminant coefficients, which ranks the importance of each variable (higher the standardized discriminant function coefficient, more the group differ on that variable). In this case, the standard coefficient for **zsupport System** in first function is greater in magnitude than the other coefficients. It is therefore concluded that the support system dimension has the greatest impact on the discriminant score.

Table 6: Structure Matrix

Function		
1	2	
.679 [*]	.187	
.469*	244	
.345*	056	
.391	.678 [*]	
.518	645 [*]	
	1 .679* .469* .345* .391	

^{*.} Largest absolute correlation between each variable and any discriminant function

Table 6 shows the correlations between the observed variables (the three continuous discriminating variables) and the dimensions created with the unobserved discriminant function (dimensions), which means how closely a variable is related to each function. Generally, any variable with a correlation of 0.3 or more is considered to be important, in this case, all the dimensions of EI are significant.

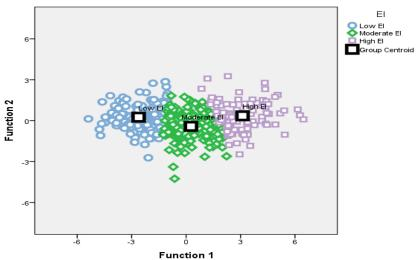


Figure 2: Canonical Discriminant Functions



Figure 2 shows the diagrammatic representation of cluster segmentation and their group centroids. As observed, all three cluster groups are distinct and separated thereby explaining the stability of the cluster segmentation.

Table 7: Classification Results^a

EI		Predi	Total		
		Low El	Moderate El	High El	
Count	Low El	131	0	0	131
	Moderate El	5	155	3	163
	High El	0	2	94	96
%	Low El	100.0	.0	.0	100.0
	Moderate El	3.1	95.1	1.8	100.0
	High El	.0	2.1	97.9	100.0
a. 97.4% of original grouped cases correctly classified.					

Table 7 shows the classification results. While the rows indicate the observed groups, the columns indicate the predicted groups and values reflect the correct classification of observations into groups. As evident, 97.4% of original grouped cases are correctly classified. It is therefore concluded that the cluster segmentation is reliable and correct.

Association and Relationships

Chi-square test is done to test the associational hypothesis between the key variables used in this study and correspondence analysis is performed to examine the relationship.

Table 8: Results of Chi-Square Tests

Association with EI	Value	Sig.	Support
Gender	1.981	.371	Not Supported
Academic Performance	212.168	.036	Supported
Family Type	7.097	.029	Supported
Family Advantage	11.460	.022	Supported
Scholar Type	1.662	.436	Supported
School Satisfaction	4.396	.355	Not Supported
C2T Satisfaction	13.583	.035	Supported
Teen Satisfaction	18.467	.005	Supported

(C2T- Child to Teenage)

Table 8 shows the results of Chi-Square tests which reveal significant association for academic performance family type, family advantage, scholar type, C2T and teen satisfaction with emotional intelligence of graduate engineering students. However, variables such as gender and satisfaction with school experience are found to be not associated with emotional intelligence. Graduate engineering students belonging to joint families are found to be emotionally intelligent compared to nuclear families. Similarly, day scholar students and those who perceive their family add to their advantage are also found to be emotionally intelligent than others. This suggests the important role of family in the development of emotional intelligence of graduate students. Moreover, this study also finds that influence of early childhood experience and experience during teen age on the emotional intelligence of graduate engineering students in the sampled population. Figure 3 to 6 shows the results of correspondence analysis examining the relationship between emotional intelligence and hypothesized variables such as academic performance, family advantage, C2T and teen satisfaction. As observed, those who have scored high on emotional intelligence also scored high in their previous academic semester (figure 3). Similarly, graduate engineering students who perceive that their family support them in a big way also found to score high in emotional intelligence (figure 4).

May - June 2016 **RIPBCS Page No. 2546** 7(3)



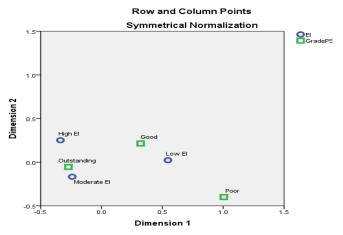


Figure 3: Correspondence Analysis - El and Academic Performance (Previous Semester)

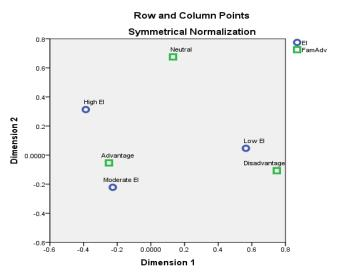


Figure 4: Correspondence Analysis - El and Family Advantage

Graduate engineering students who report their C2T (Child to Teenage) and teen age experience has been enjoyable and memorable found to score high in emotional intelligence. This analysis confirms the relationship between academic performance and emotional intelligence as well as the role of family, childhood and teenage experiences for the development of emotional intelligence among graduate engineering students.

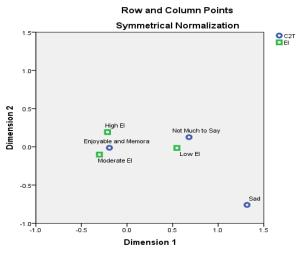


Figure 5: Correspondence Analysis – El and C2T (Child to Teenage) Experience





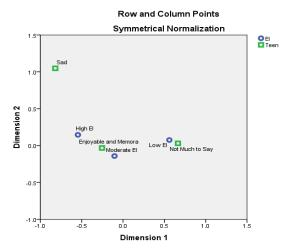


Figure 6: Correspondence Analysis – El and Teenage Experience

DISCUSSION

This study examined the level of EI among graduate engineering students and found higher scores for factors such as self confidence, team building, assertion, self-control and self-esteem factors of El. Similarly, lower score of EI is reported for factors such as congruence, decision making, self-appreciation, drive strength and empathy. This indicates that graduate engineering students are emotionally intelligence on support system and guidance system dimensions of PEM measure. Moreover, through K-means cluster analysis, it is found that only about one-fourth of engineering students are found with high EI score. This indicates that the majority of graduate engineering students are not emotional intelligent. This study also found significant relationship between EI and academic achievement of graduate engineering students. This finding is consistent with findings of several other studies (Abisamra, 2000; Parker, Creque, Barnhart, Harris, Majeski, Wood, Bond, & Hogan, 2004; Romanelli, Cain, & Smith, 2006; Jaeger & Eagan, 2007; Chew, Zain, & Hassan, 2013) explaining the relationship between EI and academic success. Similarly, MacCann, Fogarty, Zeidner, & Roberts (2011) found the mediating role of coping in explaining the relationship between EI and academic achievement. Family plays an important role in the development of EI of adolescent students. This study found that those graduate engineering student who stayed with their parents (day scholars) are more emotionally more intelligent than those students who were staying in the college hostel. This indicates the importance of family and the perception of support from the parents to the development of emotional intelligence among students (Manuel, 2002; Khajehpour, 2011). By constantly supporting their children in the studies and because of regular interaction the parents, students are able to feel the support and guidance, which is crucial for being confident and self assured.

CONCLUSION

El really matters. El is the ability to manage and use emotions for personal effectiveness. People with high EI are able to manage their stress levels and communicate effectively with others, which enhance their life experience in both personal and professional fronts. Unlike IQ, which generally remains constant, EI can be improved over time. Therefore interest on EI has been recognized worldwide and studies have proliferated. In this study, the researcher found that the level of EI among graduate engineering students is very low on many dimensions of the PEM measure used. Students who stay with their parents were also found to have higher EI score compared to those who study from hostel, which indicates the importance of family environment and parental support for the development of El. This study also found the effect of early childhood experience on El. Relationship of students with their parents and the immediate academic experience provides motivation and necessary help to cope with the pressure and tensions, which in turn contribute to their well-being, academic performance and successful career. The findings of this research have important theoretical and practical implications for researchers, educationalists, parents and policy makers.

Given the importance of EI for personal effectiveness, growth and well-being, this study suggest that it is high time that policy makers, educators, teachers and parents focus on EI of the students, especially those pursuing professional courses. This is essentially because, the pressure to perform and stay on top of their

RIPBCS Page No. 2548 2016 7(3)



academic environment is too high in professional courses and those students who are low in EI find it extremely difficult to cope with the demands and rigor of professional education, which results in failure, poor performance and retention problems. On the other hand, EI enables students to develop a sense of efficacy in solving problems, create self-identity as well as to cooperate, and participating productively in a group. EI determines their self-awareness and people skills, which is crucial to stay on the top in today competitive scenario. EI really matters. Future studies, longitudinal studies, intervention studies, and model testing research are required to shed more light on the relationships (direct, indirect, mediation and moderation) between EI, academic success and related variables such as health, well-being and career success.

REFERENCES

- [1] Abisamra, N. (2000). The Relationship between Emotional Intelligent and Academic Achievement in Eleventh Graders. Educational and Psychological Measurement, 63, 840–858.
- [2] Adeyemo, D.A. (2007). Moderating Influence of Emotional Intelligence on the Link between Academic Self-efficacy and Achievement of University Students. Psychology Developing Societies, 19(2), 199-213. DOI: 10.1177/097133360701900204
- [3] Barchard, K.A. (2003). Does Emotional Intelligence Assist in the Prediction of Academic Success? Educational and Psychological Measurement, 63(5)), 840-858. DOI: 10.1177/0013164403251333
- [4] Bastian, V.A., Burns, N.R., & Nettelbeck, T. (2005). Emotional Intelligence Predicts Life Skills, But not as well as Personality and Cognitive Abilities. Personality and Individual Differences, 39, 1135–1145.
- [5] Boyatzis, R.E. and Saatcioglu, A. (2008). A 20-Year View of Trying to Develop Emotional, Social and Cognitive Intelligence Competencies in Graduate Management Education. Journal of Management Development, 27(1), 92-108. DOI: 10.1108/02621710810840785
- [6] Brackett, M.A., Mayer, J.D., & Warner, R.M. (2004). Emotional Intelligence and its Relation to Everyday Behaviour. Personality and Individual Differences, 36(6), 1387–1402. DOI: 10.1016/S0191-8869(03)00236-8
- [7] Brown, R.F., & Schutte, N.S. (2006). Direct and Indirect Relationships between Emotional Intelligence and Subjective Fatigue in University Students. Journal of Psychosomatic Research, 60(6), 585–593. DOI: 10.1016/j.jpsychores.2006.05.001
- [8] Charbonneau, D., & Nicol, A. A. M. (2002). Emotional Intelligence and Leadership in Adolescents. Personality and Individual Differences, 33(7), 1101–1113. DOI: 10.1016/S0191-8869(01)00216-1
- [9] Cherniss, C., Extein, M., Goleman, D., &Weissberg, R. P. (2006). Emotional Intelligence: What Does the Research Really Indicate? Educational Psychologist, 41(4), 239–245. DOI: 10.1207/s15326985ep4104_4
- [10] Chew, B.H., Zain, A.M., & Hassan, F. (2013). Emotional Intelligence and Academic Performance in First and Final Year Medical Students: A Cross-Sectional Study. BMC Medical Education, 13(1), 44-54. DOI:10.1186/1472-6920-13-44
- [11] Christie A, Jordan P, Troth A and Lawrence S (2007) Testing the Links between Emotional Intelligence and Motivation. Journal of Management and Organisation. 13(3), 212–226. DOI: 10.1017/S1833367200003709
- [12] Ciarrochi, J., Chan, A. Y. C., & Bajgar, J. (2001). Measuring Emotional Intelligence in Adolescents. Personality and Individual Differences, 31(7), 1105–1119. DOI: 10.1016/S0191-8869(00)00207-5
- [13] Cote, S., & Miners, C.T.H. (2006). Emotional Intelligence, Cognitive Intelligence, and Job Performance. Administrative Science Quarterly, 51(1), 1–28. DOI: 10.2189/asqu.51.1.1
- [14] Davies, M., Stankov, L., & Roberts, R.D. (1998). Emotional Intelligence: In Search of an Elusive Construct. Journal of Personality and Social Psychology, 75(4), 989–1015. DOI: 10.1037/0022-3514.75.4.989
- [15] Downey, L.A., Mountstephen, J., Lloyd, J., Hansen, K., & Stough, C. (2008). Emotional Intelligence and Scholastic Achievement in Australian Adolescents. Australian Journal of Psychology, 60(1), 10–17. DOI: 10.1080/00049530701449505
- [16] Extremera, N., & Fernández-Berrocal, P. (2006). Emotional Intelligence as Predictor of Mental, Social and Physical Health in University Students. The Spanish Journal of Psychology, 9(1), 45–51. DOI: 10.1017/S1138741600005965
- [17] Goleman, D. (1995). Emotional Intelligence. New York: Bantam Books.
- [18] Jaeger, A.J., & Eagan, M.K. (2007). Exploring the Value of Emotional Intelligence: A Means to Improve Academic Performance. NASPA Journal, 44(3), 910-935. DOI: 10.2202/1949-6605.1834



- [19] Hammet, R.D., Nelson, D.B. and Low, G.R (2007) Personal Excellence Map(PEM) by Darwin B.Nelson, Gary R. Low, and Richard D. Hammett ISBN:978-0-9814842-3-5
- [20] Khajehpour, M. (2011). Relationship between Emotional Intelligence, Parental Involvement and Academic Performance of High School Students. Procedia Social and Behavioral Sciences, 15, 1081–1086. DOI: 10.1016/j.sbspro.2011.03.242
- [21] Leicht, R.M., Macht, G.A., Riley, D.R., & Messner, J.R. (2013). Emotional Intelligence Provides Indicators for Team Performance in an Engineering Course. Engineering Project Organisation Journal, 3(1), 2-12. DOI:10.1080/21573727.2012.743118
- [22] MacCann, C., Fogarty, G.J., Zeidner, M. and Roberts, R.D. (2011). Coping Mediates the Relationship between Emotional Intelligence (EI) and Academic Achievement. Contemporary Educational Psychology, 36(1), 60-70. DOI: 10.1016/j.cedpsych.2010.11.002
- [23] Manuel, M.P. (2002). Parental Inducement of Emotional Intelligence. Imagination, Cognition, Personality, 18(1), 3-23. DOI: 10.2190/U2LJ-3B8U-M9MG-DMJG
- [24] Martinez-Pons, M. (1997). The Relation of Emotional Intelligence with Selected Areas of Personal Functioning. Imagination, Cognition, and Personality, 17(1), 3–13. DOI: 10.2190/68VD-DFXB-K5AW-PQAY
- [25] Mayer, J.D., & Salovey, P. (1995). Emotional Intelligence and the Construction and Regulation of Feelings. Applied and Preventive Psychology, 4(3), 197-208. DOI: 10.1016/S0962-1849(05)80058
- [26] Mayer, J., & Salovey, P. (1997). What is Emotional Intelligence? In P. Salovey, & D. Sluyter (Eds.), Emotional Development and Emotional Intelligence: Educational Implications (pp. 3–31). New York: Basic Books.
- [27] Mayer, J. D., Salovey, P., & Caruso, D. (2004). Emotional Intelligence: Theory, Findings, and Implications. Psychological Inquiry, 15(3), 197–215. DOI: 10.1207/s15327965pli1503_02
- [28] Mayer, J.D., Roberts, R.D., & Barsade, S.G. (2008). Human Abilities: Emotional Intelligence. Annual Review of Psychology, 59(3), 507–536. DOI: 10.1146/annurev.psych.59.103006.093646
- [29] Nelson, D.B. Low, G.R. (2003) Emotional Intelligence: Achieving academic and career excellence. Upper Saddle River, NJ: Prentice Hall
- [30] Parker, J.D.A., Creque, R.E., Barnhart, D.L., Harris, J.I., Majeski, S.A., Wood, L.M., Bond, B.J., & Hogan, M.J. (2004). Academic Achievement in High School, Does Emotional Intelligence Matter? Personality and Individual Differences, 37(7), 1321-1330. DOI: 10.1016/j.paid.2004.01.002
- [31] Parker, J.D.A, Summerfeldt, L.J., Hogan, M.J. and Majeski, S. (2004). Emotional Intelligence and Academic Success: Examining the Transition from High School to University. Personality and Individual Differences, 36(1), 163-172. DOI: 10.1016/S0191-8869(03)00076-X
- [32] Parker, J.D.A., Hogan, M.J., Eastabrook, J.M., Oke, A., & Wood, L.M. (2006). Emotional Intelligence and Student Retention: Predicting the Successful Transition from High School to University. Personality and Individual Differences, 41(7), 1329-1336. DOI: 10.1016/j.paid.2006.04.022
- [33] Petrides, K.V., Frederickson, N., & Furnham, A. (2004). The Role of Trait Emotional Intelligence in Academic Performance and Deviant Behavior at School. Personality and Individual Differences 36 (2) 277–293. DOI: 10.1016/S0191-8869(03)00084-9
- [34] Qualter, P., Gardner, K.J., Pope, D.J., Hutchinson, J.M., & Whiteley, H.E. (2011). Ability Emotional Intelligence, Trait Emotional Intelligence, and Academic Success in British Secondary Schools: A 5 Year Longitudinal Study. Learning and Individual Differences, 22 (1) 83–91. DOI: 10.1016/j.lindif.2011.11.007
- [35] Rastegar, M., & Karami, M. (2013). On the Relationships among Emotional Intelligence, Affective and Social Strategy Use, and Academic Achievement of Iranian EFL Learners. Theory and Practice in Language Studies, 3(2), 389-396. DOI:10.4304/tpls.3.2.389-396
- [36] Repetti, R.L., Taylor, S.E., & Seeman, T.E. (2002). Risky Families: Family Social Environments and the Mental and Physical Health of Offspring. Psychological Bulletin, 128(2), 330–366. DOI: 10.1037//0033-2909.128.2.330
- [37] Romanelli, F., Cain, J., & Smith, K.M. (2006). Emotional Intelligence as a Predictor of Academic and/or Professional Success. American Journal of Pharmaceutical Education, 70 (3), 1-10.
- [38] Ryan, R.M., Stiller, J.D., & Lynch, J.H. (1994). Representations of Relationships to Teachers, Parents and Friends as Predictors of Academic Motivation and Self-Esteem. Journal of Early Adolescence, 14(2), 226-249. DOI: DOI: 10.1177/027243169401400207
- [39] Saibani, N., Sabtu, M.I., Muhamad, N., Wahab, D.A., Sahari, J., & Deros, B.M. (2012). Comparison of Emotional Intelligence Scores among Engineering Students at Different Stages of an Academic Program. Asian Social Science, 8(16), 88-95. DOI:10.5539/ass.v8n16p88



- [40] Schneider, R. J., Ackerman, P. L., & Kanfer, R. (1996). To ``Act Wisely in Human Relations'': Exploring the Dimensions of Social Competence. Personality and Individual Differences, 21(4), 469-481. DOI: 10.1016/0191-8869(96)00084-0
- [41] Schutte, N., Malouff, J., Bobik, C., Coston, T., Greeson, C., Jedlicka, C., Rhodes, E., & Wendorf, G. (2001). Emotional Intelligence and Interpersonal Relations. Journal of Social Psychology, 141(4), 523–536. DOI: 10.1080/00224540109600569
- [42] Skipper, C.O., & Brandenburg, S. (2013). Emotional Intelligence and Academic Performance of Engineering Students. Engineering Project Organisation Journal, 3(1), 13-21. DOI: 10.1080/21573727.2012.738669
- [43] Song, L.J., Huang, G.H., Peng, K.Z., Law, K.S., Wong, C.S., & Chen, Z. (2010). The Differential Effects of General Mental Ability and Emotional Intelligence on Academic Performance and Social Interactions. Intelligence, 38(1), 137-143. DOI: 10.1016/j.intell.2009.09.003
- [44] Steinberg, L. (1992). Impact of Parenting Practices on Adolescent Achievement: Authoritative Parenting, School Involvement and Encouragement to Succeed. Child Development, 63(5), 1266-1281. DOI: 10.1111/j.1467-8624.1992.tb01694.x
- [45] Steinberg, L., Lawborn, S.D., Darling, N., Mounts, N.S., & Dornbush, S.M. (1994). Over-Time Changes in Adjustment and Competence among Adolescents from Authoritative, Authoritarian, Indulgent, and Neglectful Families. Child Development, 65(3), 754-770. DOI: 10.2307/1131416
- [46] Thorndike, E.L. (1920). Intelligence and its Uses. Harper's Magazine, 140, 227-235.
- [47] Thorndike, R.L., & Stein, S. (1937). An Evaluation of the Attempts to Measure Social Intelligence. Psychological Bulletin, 34(5), 275-284. DOI: 10.1037/h0053850
- [48] Tinto, V. (1975). Dropout from higher education: A theoretical synthesis of recent research. Review of Educational Research, 45, 89-125.
- [49] Tinto, V. & Goodsell, A. (1993). Freshman interest groups and the first year experience: Constructing student communities in a large university. ERIC document no.: ED358778.
- [50] Van der Zee, K., Thijs, M., & Schakel, L. (2002). The Relationship of Emotional Intelligence with Academic Intelligence and the Big Five. European Journal of Personality, 16(2), 103–125. DOI: 10.1002/per.434
- [51] Van Rooy, V.D., & Viswesvaran, C. (2004). Emotional Intelligence: A Meta-Analytic Investigation of Predictive Validity and Nomological Net. Journal of Vocational Behavior, 65(1), 71–95. DOI: 10.1016/S0001-8791(03)00076-9
- [52] Zellman, G.L., & Waterman, J.M. (1998). Understand the Impact of Parent School Involvement on Children's Educational Outcomes. The Journal of Educational Research, 91(6), 370-380. DOI: 10.1080/00220679809597566